Hymenopterous parasitoids of safflower seed pests in Iran

H. LOTFALIZADEH¹⊠ and B. GHARALI²

1- Department of Plan Protection, Agricultural and Natural Resources Research of East Azarbaijan,
Tabriz, Iran; 2- Department of Plan Protection, Agricultural and Natural Resources Research of Ghazvin, Iran
(Received: May 2013; Accepted: February 2014)

Abstract

Four species of fruit flies (Dip.: Tephritidae), Acanthiophilus helianthi (Rossi), Chaetorellia carthami Stackelberg, Terellia luteola (Wiedemann), Urophora mauritanica Macquart, and the safflower gall wasp, Isocolus tinctorius Melika & Gharali (Hym.: Cynipidae) are serious pests of safflower fields in Iran. Twelve species of hymenopterous parasitoids of these pests were reared and some of their morphological and biological data were presented. These parasitoids belong to the families Eulophidae, Eurytomidae, Ormyridae, Pteromalidae, Torymidae (Hym.: Chalcidoidea) and Braconidae. Two species, Pronotalia carlinarum (Szelényi & Erdös) (Eulophidae) and Pteromalus albipennis Walker (Pteromalidae) are recorded for the first time from Iran. Association of Bracon luteator Spinola, Colotrechnus viridis (Masi), Microdontomerus annulatus (Bouček), Pronotalia carlinarum, and Pteromalus albipennis with safflower fruit flies, and the association of Ormyrus gratiusus (Förster) (Hym.: Ormyridae) with the safflower cynipid gall wasp are newly recorded. An illustrated key is provided for the adult parasitoids.

Key words: Hymenoptera, safflower pest, fruit flies, gall wasp, Iran.

حسين لطفعلىزاده ٰ ⊠ و بابک قرالى ۲

۱- بخش تحقیقات گیاهپزشکی، مرکز تحقیقات کشاورزی و منابع طبیعی استان آذربایجان شرقی، تبریز؛ ۲- بخش تحقیقات گیاهپزشکی، مرکز تحقیقات کشاورزی و منابع طبیعی قزوین

چکیده

مگسهای گلرنگ Isocolus tinctorius Melika & Gharali کلرنگ Tephritidae و زنبور گالزای گلرنگ Isocolus tinctorius Melika & Gharali و زنبور گالزای گلرنگ Tephritidae متعلق به خانواده و المجان المیاشند. در این بررسی ۱۲ گونه زنبور پارازیتویید از روی این آفات پرورش داده (Cynipidae Eurytomidae و این آفات مهم این محصول در مزارع گلرنگ ایران میباشند. در این بررسی ۱۲ گونه زنبور پارازیتویید از روی این آفات پرورش داده و خصوصیات مورفولوژیک و بیولوژیک آنها ارایه گردید. این پارازیتوییدها متعلق به خانوادههای Pteromalidae و Eulophidae و Eulophidae و Eulophidae و Erdös) و Eulophidae و Eulophidae و Erdös و بیولوژیک آنها ارایه گردید. گونههای و Eulophidae از خانواده و Pronotalia carlinarum (Szelényi & Erdös) و این نخستین بار از ایران گزارش می شوند. ارتباط بیولوژیک گونههای المگسهای گلرنگ و Pteromalus albipennis Walker با مگسهای گلرنگ و ارتباط بیولوژیک زنبور پارازیتویید (Pomyrus gratiusus (Förster) با مگسهای گلرنگ برای نخستین بار گزارش می شود. ارتباط بیولوژیک زنبور پارازیتویید (Pomyrus gratiusus (Förster) با تحقیق کلید شناسایی مصور فراهم گردید.

واژههای کلیدی: بال غشاییان، آفات گلرنگ، مگس های میوه، زنبورهای گالزا، ایران.

Introduction

Safflower (Carthamus tinctorius L.) is a thistle-like plant, well adapted to dry climates. It is an annual broadleaf crop which is traditionally grown for its oil rich seeds and is also used for food flavoring and food coloring (Oelke et al. 2008). Although safflower is affected by a number of insect pests, only a few of them are economically important in some parts of the world. In India, 25 pest species were found of economic importance (Singh et al. 1999) and 23 insect species were found feeding on safflower in Karnataka, India (Balikai, 2000). The safflower aphid, Uroleucon compositae (Theobold) (Hem.: Aphididae) is the major pest, which causes 30 to 80 percent yield loss depending on weather conditions in India (Hanumantharaya et al. 2008). Thrips tabaci Lindeman, Trypanea eluta (Meigen) and Oxycarenus hyalinipennis (Costa) (Hem.: Oxycarenidae) were the main insects infesting safflower in Mansoura, Egypt (Ragab, 1991). Many species of insects are found in safflower fields in Iran, especially capitulum-damaging insects (Gharali, 2004a, b; Saeidi and Adam, 2011) such as safflower fruit flies (Dip.: Tephritidae). Other pests include Heliothis peltigera Den & Shi (Lep.: Noctuidae), Tetranychus urticae Koch (Acari: Tetranychidae) and Oxycarenus pallens Herrich-Schaeffer (Hem.: Lygaeidae) in Iran (Khanjani, 2008). Freidberg and Kugler (1989) recorded two fruit flies Acanthophilus helianthi (Rossi) and Chaetorellia carthami Stackelberg as the pests of safflower flowerheads that larvae feed on the flower heads of Carthamus tinctorius (safflower), C. tenuis and Centaurea sp. in Israel.

Safflower fruit flies represent as key pests of safflower fields, because of its direct damage on seeds. It causes more than 50% damage of seeds in Iran and its chemical control is the single practical treat (Pasban-Eslam, personal communication).

Within the family Tephritidae, safflower fruit flies feed on receptacles and seeds, and they can reduce the yield, seriously (Abbas *et al.* 1977; Singh *et al.* 1999; Gharali, 2004a). Safflower fruit flies in Iran represented by a group of tephritids, including *Acanthiophilus helianthi* (Rossi), *Chaetorellia carthami* Stackelberg, *Terellia luteola* (Wiedemann), and *Urophora mauritanica* Macquart (Gharali, 2004a). Among these species, *A. helianthi* is the most serious

pest of safflower not only in Iran, but also throughout the world (Bagheri and Nematollahi, 2006; Saeedi, 2006; Merz and Blasco-Zumeta, 1995; Kutuk, 2008; Freidberg, 1996). It is widely distributed in the Palaearctic (most of Europe, Transcaucasica, Near East, Central Asia and East Palaearctic), North Afrotropical and Oriental regions (Abbas *et al.* 1977; Al-Ali *et al.* 1979; Merz and Blasco-Zumeta, 1995; Kutuk, 2008; Freidberg, 1996). Its biology has been studied in various geographical regions in Iran (Bagheri and Nematollahi, 2006; Saeedi, 2006). Pesticide application is the most practical methods against these pests but this treatment reduces overall insect's diversity and cumulates in the extracted oil that menace human safety (Hanumantharaya *et al.* 2008; Oelke *et al.* 2008).

Acanthiophilus helianthi attacks a wide range of host plant species the tribe Cardueae (Asteraceae) (Merz and Blasco-Zumeta, 1995). The yellow safflower-fly, *C. carthami* is known to be a pest of safflower in western Asia and northern Africa (Al-Ali *et al.* 1979; Freidberg and Kugler, 1989). *Terellia luteola* and *U. mauritanica* are distributed in the Mediterranean region feeding on *Carthamus* species (Merz and Blasco-Zumeta, 1995). Gharali (2004b) has studied the biology of *U. mauritanica* as a pest of safflower fields in the western part of Iran. Moreover, the safflower gall wasp, *Isocolus tinctorius* Melika & Gharali was originally described in Iran (Ilam Province), as a potential pest of safflower (Melika and Gharali, 2006). However, Gharali and Zerova (2004) indicated that the population of this insect is currently under control by various parasitoids.

Up to now, a few papers have been published about safflower pests and their parasitoids in Iran (Gharali and Zerova, 2004; Bagheri and Nematollahi, 2006; Saeedi, 2006). Gharali (2004a) listed the natural enemies of safflower fruit flies in Ilam Province. Moreover, Gharali and Zerova (2004) reported three different species of parasitoids reared from the galls of *Isocolus tinctorius*. Identification of natural enemies can help to find effective species because they could diminish the reliance on chemicals, which in many cases reduce beneficial insect populations such as pollinators and natural enemies (Oelke *et al.* 2008).

In spite of the wide distribution of safflower fruit fly pests, there are no comprehensive studies about parasitoids of

these pests in Iran. This is the first review of parasitoids of safflower pests. We also provided an identification key for the hymenopterous parasitoids of safflower seed pests in Iran.

Materials and Methods

Insect samples were collected during summers 2003 to 2009 from four provinces of Iran including: Chaharmahal-e-Bakhtiari (in the west), East-Azarbaijan (in the northwest), Ilam (in the west) and Isfahan (in the Centre).

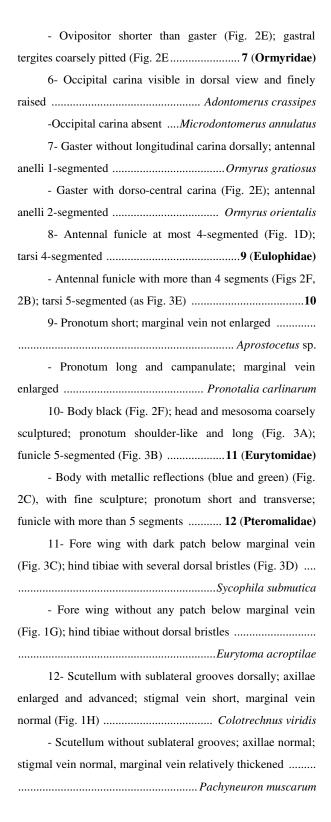
The safflower fields (*Carthamus tinctorius*) with minimum insecticides application were investigated and the infested capitula were collected. Collected material in each date and locality put in separate containers and were kept in laboratory controlled condition (25±2°C, 60% RH, 14:8, L:D) until parasitoids emerged. The capitula of wild safflowers, *Carthamus oxycantus* M. Bieb. and *C. lanatus*, were also collected around the safflower fields. Reared parasitoids were mounted on point cards following Noyes (1982).

All Iranian records of parasitoids on safflower pests were included in a dichotomous key with illustrations for each species. The key is based on adult morphology. Morphological terminologies follow Lotfalizadeh *et al.* (2007). Photographs were made using a stereomicroscope Olympus SZH equipped with a Canon A720 digital camera installed on an ocular tube.

Results and Discussion

The results showed that insect pests on capitulum of safflower in Iran include four species of fruit flies (Dip.: Tephritidae) and one species of gall wasp (Hym.: Cynipidae). Acanthiophilus helianthi (Fig. 1A, B), the most economically important harmful species, along with three other species (Gharali, 2004a) were hosts to several hymenopterous parasitoids. The majority of these parasitoid wasps belong to superfamily Chalcidoidea (families Eulophidae, Eurytomidae, Ormyridae, Pteromalidae and Torymidae) (Table 2). Three species belonged to the family Braconidae (superfamily Ichneumonoidea). All species, Pachyneuron muscarum (L.), have been recorded as parasitoids of different stages of fruit flies on Carthamus tinctorius, Carthamus oxycantus and C. lanatus hosts. Only the four families Eurytomidae, Eulophidae, Ormyridae, and Torymidae have been previously reared as parasitoids of *A. helianthi* (Hegazi and Moursi, 1983; Narendarn, 1994; Noyes, 2012). Within the listed species, *Pteromalus albipennis* Walker (Hym.: Chalcidoidea, Pteromalidae) and *Pronotalia carlinarum* (Szelényi and Erdös) (Hym.: Chalcidoidea, Eulophidae) are new records for Iranian fauna. Biological association of *P. albipennis* with safflower fruit flies is also new.

Key to the hymenopterous parasitoids of safflower seed pests in Iran



Family Braconidae (Figs 1E, 2A)

Three species of the genus *Bracon* were reared from different localities in Iran (Table 1). Al-Ali *et al.* (1977)

reported larval parasitism by an unknown species of *Bracon* on safflower fruit flies in the central region of Iraq.

1-Bracon hebetor Say, 1857

Bracon hebetor was reported from Isfahan province as a natural enemy of fruit flies on safflower (Bagheri and Nematollahi, 2006). It is a common ectoparasitoid reported on 72 host species (Yu et al. 2005). But no fruit fly host is known for this species, so the Iranian record may be incorrect identification of the host. The first report of this species from Iran dates back to 1973 as a parasitoid of Indian meal moth, Plodia interpunctella (Hubner) (Lep.: Pyralidae) (Bagheri-Zonuz, 1973). Bracon hebetor is widely distributed in the Australasian, Palaearctic, Ethiopian, Nearctic, Neotropical, Oriental and Oceanic regions (Yu et al. 2005).




Figure 1. A- Adult female Acanthiophilus helianthi; B- Full developed pupa of A. helianthi; C- Safflower capitulum with parasitoid emergence openings; D-Pronotalia carlinarum, female; E- Bracon luteator fore and hind wings; F- Microdontomerus annulatus fore wing; G-Eurytoma acroptilae fore wing; H) Colotrechnus viridis fore wing.




Figure 2. A- Bracon sp., male; B- Aprostocetus sp., female; C- Colotrechnus viridis, female; D- Microdontomerus annulatus, female; E- Ormyrus orientalis, female gaster in dorsal view; F-Eurytoma acroptilae, male

2- Bracon brevicornis (Wesmael, 1838)

Material examined: East-Azarbaijan province, Khosroshahr, safflower field, N 37°58'28" & E 46°02'55", 1346 m, 1.vii.2010, 2 and 1, H. Lotfalizadeh; Ilam province, Dareh-Shahr, vi.2003, ex Tephritidae on Carthamus tinctorius, 3 and 3, B. Gharali.

Note. It occurs from India to Western Europe and from Africa to Caucasus and northern Europe (Yu *et al.* 2005). It was introduced to Canada and U.S.A. as a part of classical biocontrol program against exotic pests (Yu *et al.* 2005). Gharali (2004a) has reported this species from Iran on safflower fruit flies: *A. helianthi*, *C. carthami*, *T. luteola* and *U. mauritanica*.

3- Bracon luteator Spinola, 1808

Material examined: East-Azarbaijan province, Khosroshahr, 1.vii.2010, safflower experimental field, N 37°58'28" & E 46°02'55", 1346 m, 7♀♀ and 46♂♂, H. Lotfalizadeh; Chaharmahal-e-Bakhtiari province, Gachsaran, summer.2009, N 30°20' E 50°5', 710m, 2♀♀, K. Saeidi; Ilam province, Darehshahr, vi.2003, ex Tephritidae

on *Carthamus tinctorius*, 2 = 9 and 3 = 3, B. Gharali.

Note. This species was reported on fruit flies *Metzneria aestivella*, *Metzneria lappella* and *Urophora solstitialis* (Yu *et al.* 2005) but its association with safflower fruit flies is a new finding.

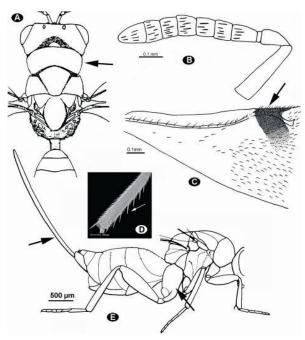


Figure 3. A- Eurytomidae, thorax in dorsal view; B- *Sycophila submutica*, female antenna; C- *S. submutica*, fore wing venation; D- *S. submutica*, hind tibia; E- Torymidae, female in lateral view

Family Eulophidae (Figs 1D, 2B)

4- Aprostocetus sp.

Material examined: East-Azarbaijan province, Khosroshahr, safflower's experimental field, N 37°58'28" & E 46°02'55", 1346 m, 17.vii.2010, 5 \bigcirc \bigcirc , H. Lotfalizadeh.

This genus has been reported as parasitoid on different species of fruit flies (Noyes, 2012) but not on safflower fruit flies.

5- Pronotalia carlinarum (Szelényi and Erdös, 1951)

Material examined: Ilam province, Shirvan-Chardaval, vi.2003, on *Carthamus oxycantus*, *C. lanatus* and *C. tinctorius*, 10 and 9 and 9 B. Gharali; Chaharmahal-e-Bakhtiari province, Gachsaran, summer.2009, N 30°20' E

50°5', 710m, 11 \bigcirc and 5 \bigcirc \bigcirc \bigcirc \bigcirc \bigcirc \bigcirc \bigcirc \bigcirc East-Azarbaijan province, Khosroshahr, 1.vii.2010, ex Tephritidae on *Carthamus tinctorius* in safflower experimental field, N 37°58'28" & E 46°02'55", 1346 m, 15 \bigcirc \bigcirc and 6 \bigcirc \bigcirc \bigcirc \bigcirc H. Lotfalizadeh.

Note. *Pronotalia carlinarum* belongs to the subfamily Tetrastichinae. It is widely distributed in the Holoarctic region from Caucasus to USA as a gregarious parasitoid (Noyes, 2012). An unknown species of *Pronotalia* was reported on *A. helianthi* in Egyptian Western Desert (Hegazi and Moursi, 1983). This is the first record of safflower fruit flies as host of *P. carlinarum*. Doğanlar (1993) presented a key to five species of *Pronotalia* in Turkey.

Family Eurytomidae (Figs 1G, 2F, 3A-D)

Two eurytomids species belong two different genera were reared on safflower seed pests: *Eurytoma* and *Sycophila*. The first genus is a specious group with different species groups (Lotfalizadeh *et al.* 2007). These two species are parasitoid of cynipid gall wasps on safflower.

6- Eurytoma acroptilae Zerova, 1986

Note. Our studied specimens were obtained from safflower gall wasp (East-Azarbaijan and Ilam provinces) but we examined specimens reared from safflower fruit flies (Chaharmahal-e-Bakhtiari province) that the later need to be confirmed. *Eurytoma acroptilae* was known as parasitoid of cynipid wasp genera *Aulacidea* and *Isocolus* (Zerova, 1986). Gharali and Zerova (2004) reported it as a parasitoid of safflower gall wasp in Iran. It was found abundantly in the studied areas and commonly observed in safflower's experimental field in East-Azarbaijan province. Zerova (1986) recorded this species from Tajikistan, Ukraine and USSR.

7- Sycophila submutica (Thomson, 1876)

Material examined: Ilam province, Dehloran, 30.iii.2002, ex *Isocolus tinctorius* on *Carthamus tinctorius*, 3 \mathcal{G} , B. Gharali.

Note. This species has been recently reported from Iran (Lotfalizadeh and Gharali, 2005). *Sycophila submutica* is the main parasitoid of cynipid gall-makers wasps associated with Asteraceae and *Quercus* spp. and widely distributed in the Palaearctic region (from Central Asia to Europe). The rate of parasitism on gall wasp larvae doesn't exceed 1% in the south of Ilam province (Melika and Gharali, 2006). The genera *Aulacidea*, *Isocolus*, *Liposthenes* and *Phanacis* (Hym.: Cynipidae) are known as hosts of this species (Nieves-Aldrey, 2001; Zerova, 1995).

Family Ormyridae (Fig. 2E)

Two species of the genus *Ormyrus* Westwood were reared on safflower capitula.

8- Ormyrus gratiosus (Förster, 1860)

Material examined: Ilam province, Shirvan-Chardavol and Dehloran, ex *Isocolus tinctorius* on safflower *Carthamus oxycantha* M.B, 30.iii.2002, 4 P and 9 A, B. Gharali.

Note. Ormyrus gratiusus was reared on safflower cynipid wasp I. tinctorius (Hym.: Cynipidae) from Ilam Province and this biological association was recently recorded as a new record from Iran (Lotfalizadeh et al. 2012). Gharali and Zerova (2004) reported it as the most important parasitoid responsible for reducing safflower gall wasp in Iran and a widely distributed member of the parasitoid complexes associated with safflower gall wasp. They believe O. gratiosus has higher frequency than Sycophila submutica (Hym.: Eurytomidae), and Adontomerus crassipes (Hym.: Torymidae). Ormyrus gratiusus associated with Cynipidae and Tephritidae in the Palaearctic region (Zerova and Seryogina, 2006; Lotfalizadeh et al. 2012).

9- Ormyrus orientalis Walker, 1871 (Fig. 2E)

Material examined: Isfahan province, Isfahan, ex *Acanthiophilus helianthi* on safflower *Carthamus oxycantha* M.B, summer.2008, 2♀♀, M.R. Sabzalian; East-Azarbaijan

province, Khosroshahr, 15.vii.2010, safflower's experimental field, N 37°58′28″ & E 46°02′55″, 1346 m, 2♀♀ and 6♂♂, H. Lotfalizadeh; Chaharmahal-e-Bakhtiari province, Gachsaran, summer.2009, N 30°20′ E 50°5′, 710m, 1♂, K. Saeidi.

Note. This common species is a parasitoid of safflower fruit flies in the central part of Iran (Isfahan Province) and was reported commonly in East-Azarbaijan Province (northwest Iran) (Lotfalizadeh *et al.* 2012). A wide host range is reported for this species. It is associated with some hymenopterous families (Cynipidae and Eurytomidae) and also gall-inducing fruit flies (Tephritidae) on Asteraceae. This species is a common species of Old Word (Noyes 2012). *Ormyrus orientalis* has been reported from Iran without biological data (OILB, 1971; Bouček, 1977).

All species of *Ormyrus* are solitary and larval ectoparasitoids (occasionally secondary parasitoids) of gall-maker insects *e.g.* Cynipidae, Cecidomyiidae, Tephritidae and Agromyzidae in the Palaearctic region (Askew, 1994; Zerova and Seryogina, 1999, 2006; Nazemi-Rafie *et al.* 2007). The Palaearctic species of the genus were keyed by Zerova and Seryogina (2006). Recently, 11 species of the genus *Ormyrus* are listed from Iran (Lotfalizadeh *et al.* 2012).

Family Pteromalidae (Figs 1H, 2C)

In this research, three species of pteromalids were reared that two are new records for Iran. Based on the recently published checklist (Lotfalizadeh and Gharali, 2008), this family include 78 species in Iran.

10- Colotrechnus viridis (Masi, 1921)

Note. This West-Palaearctic species, belonging to Colotrechninae, has been reported from Iran as a parasitoid of safflower fruit flies (Lotfalizadeh and Gharali, 2008). It was

reared from the weevil *Microlarinus lypriformis* (Col.: Cuculionidae) in Turkey (Öncüer, 1991).

11- Pachyneuron muscarum (Linnaeus, 1758)

Note. Bagheri and Nematollahi (2006) reported it under the name of *Pachyneuron concolor* (Förster) as a hyperparasitoid associated with safflower fruit flies in Isfahan Province. This species is frequently reported from Iran as a hyperparasitoid of different groups of insects such as Coccidae, Psyllidae (Hemiptera) and Chrysopidae (Neuroptera) (Lotfalizadeh and Gharali, 2008). Considering that the hemipterous insects and lacewings are host of this species, therefore, it may be Bagheri and Nematollahi (2006) reared *P. muscarum* from this group on safflower or it is an incorrect identification.

12-Pteromalus albipennis Walker, 1835

Note. It is widely distributed in Europe and was reported from Turkey and Kazakhstan as a parasitoid of several genera of fruit flies (Dip.: Tephritidae) on plants in the families Asteraceae, Brassicaceae, Poaceae and Santalaceae (Noyes, 2012) but is new for Iran. This is a new host record for this species.

Family Torymidae (Figs 1F, 2D, 3E)

13- Adontomerus crassipes (BOUČEK, 1982)

Material examined: Ilam province, Shirvan-Chardaval, 3.vi.2002, ex *Isocolus tinctorius* (Hym.: Cynipidae), 1 \updownarrow , B. Gharali.

This species is parasitoid of cynipid wasps of the genus *Andricus* and *Isocolus* in Algeria and Spain (Noyes, 2012) but its association with *Isocolus tinctorius* has been reported from Iran by Lotfalizadeh and Gharali (2005).

14- Microdontomerus annulatus (Spinola, 1808) (Fig. 2D)

Material examined: Ilam province, Dehloran, 3.vi.2003, B. Gharali, $7 \circlearrowleft \circlearrowleft$ and $2 \circlearrowleft \circlearrowleft$. Dareh-Shahr, 8.vi.2003, $5 \circlearrowleft \circlearrowleft$ and $3 \circlearrowleft \circlearrowleft$, B. Gharali,; Isfahan province, Isfahan, ex *Acanthiophilus helianthi* on safflower *Carthamus tinctorius* and *C. lanatus*, summer.2008, $2 \circlearrowleft \circlearrowleft$ and $1 \circlearrowleft$, M.R. Sabzalian; East-Azarbaijan province, Khosroshahr, 1.vii.2010, ex Tephritidae in safflower experimental field, N $37^{\circ}58'28''$ & E $46^{\circ}02'55''$, 1346m, $17 \circlearrowleft \circlearrowleft$ and $25 \circlearrowleft \circlearrowleft$, H. Lotfalizadeh; Chaharmahal-e-Bakhtiari province, Gachsaran, ex Tephritidae, summer.2009, N $30^{\circ}20'$ E $50^{\circ}5'$, 710m, $20 \circlearrowleft \circlearrowleft$ and $29 \circlearrowleft \circlearrowleft$, K. Saeidi.

Note. Lotfalizadeh and Gharali (2005) have reported this species on three species of safflower fruit flies (*A. helianthi, Chaetorellia carthami* and *Terellia serratulae*). *Microdontomerus annulatus* is known from Egypt as a parasitoid of *A. helianthi* (Hegazi and Moursi, 1983) and a parasitoid of *T. serratulae* (Baloch and Khan, 1973). This association with *C. carthami* is a new host record. This

species was reared on Tephritidae (Diptera), Tortricidae (Lepidoptera) and Cynipidae (Hymenoptera) associated with the family Asteraceae (Noyes, 2012). Our laboratory rearing confirmed their association with Tephritidae but its association with Cynipidae may be a dubious record that probably resulted from the presence of fruit flies (Tephritidae) and safflower gall wasp (Cynipidae) at the same time on the host plant. This species occurs in Europe, Middle East and North Africa (Noyes, 2012).

The family Torymidae includes 41 known species in the Iranian fauna (Fallahzadeh et al. 2009). Lotfalizadeh and Gharali (2005) listed two species Adontomerus crassipes (Bouček) and Microdontomerus annulatus (Spinola) obtained from safflower fields in Iran. Torymoides kiesenwetteri (Mayr) is another torymid species associated with safflower fruit flies (especially A. helianthi) in Europe, India and Northern Africa (Grissell, 1995).

Table 1- Reared parasitoids associated with safflower capitulum pests in Iran

Parasitoids species	Host	Distribution in Iran	Date	Studied specimens
Braconidae				
Bracon hebetor Say	Safflower fruit flies (Tephritidae)	Isfahan		Not examined (reported by Bagheri & Nematollahi, 2006)
Bracon brevicornis (Wesmael)	Safflower fruit flies	East-Azarbaijan Ilam	1.vii.2010 vi.2003	2 우우 & 1 ♂ 3 우우 & 3 ♂♂
Bracon luteator Spinola	Safflower fruit flies	East-Azarbaijan Chaharmahal-e-Bakhtiari Ilam	1.vii.2010 summer.2009 vi.2003	7 우우 & 46 ở ở 2 우우 2 우우 & 3 ở ở
Eulophidae				
Aprostocetus sp.	Safflower fruit flies	East-Azarbaijan	17.vii.2010	5 ♀♀
Pronotalia carlinarum (Szelényi and Erdős)	Safflower fruit flies	East-Azarbaijan Chaharmahal-e-Bakhtiari Ilam	1.vii.2010 summer.2009 vi.2003	15 \qq & 6 \dd \dd \dd \dd \dd \dd \dd \dd \dd \
Eurytomidae				
Eurytoma acroptilae Zerova	Safflower fruit flies ?, Isocolus tinctorius Melika & Gharali (Cynipidae)	East-Azarbaijan Chaharmahal-e-Bakhtiari Ilam	1.vii.2010 summer.2009 vi.2003	2 우우 & 11 중중 12 우우 & 9 중중 3 우우
Sycophila submutica (Thomson)	I. tinctorius (Cynipidae)	Ilam	30.iii.2002	3 ♀♀
Ormyridae				
Ormyrus gratiosus (Förster)	I. tinctorius (Cynipidae)	Ilam	30.iii.2002	4 ♀♀ & 9 ♂♂
Ormyrus orientalis Walker	Safflower fruit flies	East-Azarbaijan Chaharmahal-e-Bakhtiari Isfahan	15.vii.2010 summer.2009 summer.2008	2 ♀♀ and 6 ♂♂ 1♂ 2 ♀♀

Parasitoids species	Host	Distribution in Iran	Date	Studied specimens
Pteromalidae				
		East-Azarbaijan	15.vii.2010	5 ♀♀
Colotrechnus viridis (Masi)	Safflower fruit flies	Chaharmahal-e-Bakhtiari	summer.2009	4 ♀♀
		Ilam	vi.2002	2 ♀♀ & 1 ♂
Pachyneuron muscarum(Linnaeus)	Hyperparasitoid of Safflower fruit flies	Isfahan		Not examined (reported by Bagheri & Nematollahi, 2006)
	Sullio wer fruit files			Bugneri & Hematonam, 2000)
Pteromalus albipennis Walker	Safflower fruit flies	East-Azarbaijan	8.vii.2010	8 우우 & 5 경경
	Samower fruit files	Chaharmahal-e-Bakhtiari	summer.2009	3 ♀♀ & 2 ♂♂
Torymidae				
Adontomerus crassipes (Bouček)	I. tinctorius (Cynipidae)	Ilam	3.vi.2003	1♂
			1.vii.2010	17 ♀♀ & 25 ♂♂
		East-Azarbaijan	summer.2009	20 ♀♀ & 29 ♂♂
Microdontomerus annulatus	Safflower fruit flies, I.	Chaharmahal-e-Bakhtiari	summer.2008	2 ♀♀ & 1 ♂
(Spinola)	tinctorius (Cynipidae)?	Isfahan		
		Ilam	3.vi.2003,	7 우우 & 2 경경,
			8.vi.2003	5 ♀♀ & 3♂♂

Table 1 continued- Reared parasitoids associated with safflower capitulum pests in Iran

In the studied area the safflower fruit fly, *A. helianthi* was a most frequently encountered species and seems to be most serious pest of safflower such as mentioned by Bagheri and Nematollahi (2006) and Saeedi (2006). However, this pest attacks by 10 parasitic wasps (Gharali and Zerova, 2004; Bagheri and Nematollahi, 2006; Saeedi, 2006) but its direct damage of safflower seeds obligate to insecticides application. Therefore, application of new generation of insecticides especially bio-insecticides could be recommendable if pest control is unavoidable.

Within the parasitic species, two parasitoids *Bracon luteator* and *Microdontomerus annulatus* were relatively most abundant species on fruit flies in Iran and *M. annulatus* is geographically more widespread species. Also *Eurytoma acroptilae* was a common parasitoid of fruit flies and gall wasp in safflower fields. While Gharali and Zerova (2004) reported *Ormyrus gratiosusas* the most important parasitoid of safflower gall wasp in Ilam, west of Iran.

Acknowledgment

We wish to thank all of our colleagues (K. Saeidi and A. Sabzalian) to let us to examine their personal collections and Dr. van Achterberg for providing a key to species of Braconidae reared in this research. We are grateful to Dr. L. Smith (USDA-ARS Western Regional Research Center, Exotic and Invasive Weeds Research Unit, USA) for careful reading and useful correction of the English.

References

ABBAS, S. A., I. K. AL-NEAMY, A. M. E. ABDUL-MASIH and A. S. AL-ALI, 1977. On the life history of the safflower fly *Acanthophilus helianthi* (Diptera, Tephritidae) in Iraq. Zeitschrift fuer Angewandte Entomologie, 83: 216-223.

AL-ALI, A. S., S. A. ABBAS, I. K. AL-NEAMY and A. M. E. ABDUL-MASIH, 1979. On the biology of the yellow safflower fly *Chaetorellia carthami* (Diptera, Tephritidae) in Iraq. Zeitschrift fuer Angewandte Entomologie, 87: 439-445.

ASKEW, R. R. 1994. Two new European species of *Ormyrus* (Hym., Ormyridae). Entomologist's Monthly Magazine, 130: 87-93.

BAGHERI, M. R. and M. R. NEMATOLLAHI, 2006. Biology and damage rate of safflower shoot fly *Acanthiophilus helianthi* Rossi in Isfahan Province. In:

- 17th Iranian Plant Protection Congress (Ed., Sh. Manzari,), Tehran, 2-5 September 2006, University of Tehran, p. 268.
- BAGHERI-ZONUZ, E. 1973. *Plodia interpunctella* (Lep., Phycitidae) et ses ennemis naturels. Journal of Entomological Society of Iran, 1(1): 23-41.
- BALIKAI, R. A. 2000. Insect pests of safflower and their natural enemies in northern Karnataka. Karnataka Journal of Agricultural Sciences, 13(3): 737-740.
- BALOCH, G. M. and A. G. KHAN, 1973. Biological control of *Carduus* spp. II. Phenology, biology and host-specificity of *Terrellia serratulae* L. (Dipt.: Trypetidae). Technical Bulletin, Commonwealth Institute of Biological Control, 16: 11-22.
- BOUČEK, Z. 1977. A faunistic review of the Yugoslavian Chalcidoidea (Parasitic Hymenoptera). Acta Entomologica Jugoslavica, 13 (Supplement): 123-124.
- DOĞANLAR, M. 1993. Notes on *Pronotalia* Gradwell, 1957, with description of two new species from Turkey. Entomofauna, 14(23): 361-368.
- FALLAHZADEH, M., T. C. NARENDRAN and N. SAGHAEI, 2009. Insecta, Hymenoptera, Chalcidoidea, Eurytomidae and Torymidae in Iran. Check List, Campinas, 5(4): 830-839.
- FREIDBERG, A. 1996. The Israeli tephritid fauna revisited.

 The 8th Conference of the Entomological Society of
 Israel, Jan. 18, 1996, Bet Dagan, Israel.

 Phytoparasitica, 24(2): 127-128.
- FREIDBERG, A. and J. KUGLER, 1989. Fauna Palaestina.

 Insecta IV. Diptera: Tephritidae. Israel Academy of
 Sciences and Humanities, Jerusalem. pp. 148-153.
- GHARALI, B. 2004a. Study of natural enemies of safflower shoot flies in Ilam Province. In: 16th Iranian Plant Protection Congress (Ed., Sh. Manzari), Tabriz, 28 August-1 September 2004, Tabriz University, p. 54.
- GHARALI, B. 2004b. Biological study of *Urophora* mauritanica Macquart, new pest of safflower fields in Ilam province. In: 16th Iranian Plant Protection Congress (Ed., Sh. Manzari), Tabriz, 28 August-1 September 2004, Tabriz University, p. 404.
- GHARALI, B. and M. D. ZEROVA, 2004. Natural enemies of safflower gall wasp, *Isocolus* sp. (Cynipidae:

- Aylacini) in Ilam province. In: 16th Iranian Plant Protection Congress (Ed., Sh. Manzari), Tabriz, 28 August-1 September 2004, Tabriz University, p. 55.
- GRISSELL, E. E. 1995. Toryminae (Hymenoptera: Chalcidoidea: Torymidae): A redefinition, generic classification and annotated world catalogue of species.

 Memoirs on Entomology, International, 2: 474pp.
- HANUMANTHARAYA, L., R. A. BALIKAI, C. P. MALLAPUR and C. J. VENKATESHALU KUMAR, 2008. Integrated pest management strategies against safflower aphid, *Uroleucon compositae* (Theobald). 7th International Safflower Conference, Wagga Wagga, New South Wales, Australia, 3-6 November, 2008, pp. 1-12.
- HEGAZI, E. M. and K. S. MOURSI, 1983. Studies on distribution and biology of the capsule fly, Acanthiophilus helianthi, on wild plants in Egyptian Western Desert. Zeitschrift für Angewandte Entomologie, 96(4): 333-336.
- KHANJANI, M. 2008. Field Crop Pests in Iran (Insects & Mites). 4th Edition, Bu-Ali Sina University Press, 719pp.
- KUTUK, M. 2008. The fruit fly (Diptera: Tephritidae) fauna of Kayseri and Sivas Provinces with a new record for Turkey. Turkish Journal of Zoology, 32: 271-285
- LOTFALIZADEH, H., R. R. ASKEW, P. FUENTES-UTRILLA and M. TAVAKOLLI, 2012. The species of *Ormyrus* Westwood (Hymenoptera: Ormyridae) in Iran with description of an unusual new species. Zootaxa, 3300: 34-44.
- LOTFALIZADEH, H., G. DELVARE and J. Y. RASPLUS, 2007. Phylogenetic analysis of Eurytominae based on morphological characters (Chalcidoidea: Eurytomidae). Zoological Journal of the Linnean Society, 151: 441-510.
- LOTFALIZADEH, H. and B. GHARALI, 2005. Introduction to the Torymidae fauna (Hymenoptera) of Iran. Zoology in the Middle East, 36: 67-72.
- LOTFALIZADEH, H. and B. GHARALI, 2008.

 Pteromalidae (Hymenoptera: Chalcidoidea) of Iran:

 New records and a preliminary checklist.

 Entomofauna, 29(6): 93-120.

- MELIKA, G. and B. GHARAEI, 2006. New species of aylacine gall wasps from Iran (Hymenoptera: Cynipidae: Aylacini). Acta Zoologica Academiae Scientiarum Hungaricae, 52(4): 385–399.
- MERZ, B. and J. BLASCO-ZUMETA, 1995. The fruit flies (Diptera, Tephritidae) of the Monegros region (Zaragoza, Spain), with the record of the host plant of *Rhagoletis zernyi* Hendel, 1927. Zapateri Revista aragonesa de Entomologia, 5: 127-134.
- NARENDRAN, T. C. 1994. Torymidae and Eurytomidae of Indian subcontinent. Printex, Feroke-India, 500pp.
- NAZEMI-RAFIE, J., A. A. TALEBI, E. SADEGHI and G. MELIKA, 2007. Parasitoids (Hym., Chalcidoidea) reared from oak gall wasps (Hym., Cynipidae) in west of Iran, with five new species records. Journal of Entomological Research Society, 9(3): 43-56.
- NIEVES-ALDREY, J. L. 2001. HYMENOPTERA, CYNIPIDAE. En: FAUNA IBÉRICA, VOL. 16. RAMOS, M.A. (Eds.) Museo Nacional de Ciencias Naturales. CSIC. Madrid, 636 pp.
- NOYES, J. S. 1982. Collecting and preserving chalcid wasps (Hymenoptera: Chalcidoidea). Journal of Natural History, 16: 315-334.
- NOYES, J. S. 2012. Universal Chalcidoidea Database World Wide Web electronic publication. Natural History Museum, London. http://www.nhm.ac.uk/entomology/chalcidoids/index.html [visited on: 20 March 2012].
- OELKE, E. A., E. S. OPLINGER, T. M. TEYNOR, D. H. PUTNAM, J. D. DOLL, K. A. KELLING, B. R. DURGAN and D. M. NOETZEL, 2008. Safflower field crops manual. http://www.hort.purdue.edu/newcrop/afcm/safflower.html [visited on: 1 March 2009].
- OILB, 1971. Liste d'identification des entomophages 8. OILB, Genève, pp. 40.
- ÖNCÜER, C. 1991. A catalogue of the parasites and predators of insects of Turkey. 242pp.

- RAGAB, M. E. 1991. Insects inhabiting safflower and the role of predatory insects in Mansoura, Egypt. Egyptian Journal of Biological Pest Control, 1(1): 11-18.
- SAEEDI, K. 2006. Study of the biology of safflower capsule fly *Acanthiophilus helianthi* Rossi (Dip.: Tephritidae) in Kohgiloyeh-va-Boyerahmad Province. In: 17th Iranian Plant Protection Congress (Ed., Sh Manzari,), Tehran, 2-5 September 2006, University of Tehran, p. 269.
- SAEIDI, K. and N. A. ADAM, 2011. A survey on pest insect fauna of safflower fields in the Iranian Province of Kohgiloyeh and Boyerahmad. African Journal of Agricultural Research, 6(19): 4441-4446.
- SINGH, V., H. SINGH, H. BASAPPA and D. M. HEGDE, 1999. Safflower pests and their integrated management in India. Sesame and Safflower Newsletter, 14: 117-124
- ZEROVA, M. D. 1995. The Parasitic Hymenoptera— Subfamilies Eurytominae and Eudecatominae (Chalcidoidea, Eurytomidae) of the Palaearctics. Kiev, Ukraine: Naukova Dumka Publishers (in Russian).
- ZEROVA, M. D. 1986. Rekomendatsii po viyavleniyu, opredeleniyu i ispolizovaniyu nasekomikhentomofagov glavneyshikh vrediteley yabloni v Lesostepi *USSR*. Naukova Dumka, Kiev, 32pp.
- ZEROVA, M. D. and L. Y. SERYOGINA, 1999. Chalcidoid wasps (Hymenoptera, Chalcidoidea) -Ormyridae and Torymidae, (Megastigminae) of the Ukrainian fauna. Vestnik Zoologii, 7: 1-65.
- ZEROVA, M. D. and L. Y. SERYOGINA, 2006. Review of Palearctic Ormyridae (Hymenoptera, Chalcidoidea), with description of two new species. Vestnik Zoologii, 40(1): 27-40.
- YU, D. S., K. VAN ACHTERBERG and K. HORSTMANN, 2005. World Ichneumonoidea. Taxonomy, Biology, Morphology and Distribution. CD/DVD. Taxapad, Vancouver, Canada.