JOURNAL OF ENTOMOLOGICAL SOCIETY OF IRAN 2022, 42 (1), 55–65 ۱٤٠١, ٤٢(١), ٥٥–٦٥ نامه انجمن حشر هشناسی ایران



# **Research Article**

# Age-specific oviposition behavior of *Trichogramma brassicae* on *Ephestia kuehniella* under laboratory conditions

## Elham Bayat\*& Ahmad Ashouri

Department of Plant Protection, College of Agriculture, University of Tehran, Karaj, Iran. Corresponding Author: elham.bayat@alumni.ut.ac.ir

## Abstract

Biological characteristics especially oviposition behavior of parasitoids are one of the most important factors to determine their efficiency to suppress a pest population. In this study, age-specific oviposition pattern, parasitism rate, hatch rate, and sex ratio of Trichogramma brassicae on Ephestia kuehniella were evaluated at temperature of 25±1°C, 70±5% relative humidity and a 16 h light: 8 h dark photoperiod. The results showed that younger T. brassicae (1st-4th days) moved throughout the cardboard and often parasitized eggs which placed in the central part, but female parasitoid of T. brassicae moved straight on cardboard and parasitized closer eggs in the end days of life (5th and 6th days). The maximum daily parasitized eggs by T. brassicae was  $13.03\pm0.56$  at the beginning of its oviposition period. Then, it decreased significantly with adult female age. The female age influenced hatch rate (%) of T. brassicae eggs. Its values were ranged from 95.07±0.82% (1st day of oviposition period) to 42.78±6.43% (6th day of oviposition period) in different days of adult female age. The highest values for sex ratio were estimated to be in the first 3 days of adult female life. The femalebiased sex ratio decreased significantly with increasing adult female age. For efficient mass rearing of T. brassiace on E. kuehniella, parasitoids should not be kept more than three days in cultures because the progeny becomes male-biased and parasitism rate decreased significantly after 3rd days. Results of this study show good potential of T. brassicae and it suggest for mass rearing and to use in augmentative biological control program.

Key words: Mass rearing, Trichogramma brassicae, Biological control, Sex ratio

Ephestia رفتار تخمریزی وابسته به سن زنبور پارازیتویید Trichogramma brassicae روی kuehniella

الهام بيات\* و احمد عاشوري

گروه گیاهپزشکی، پردیس کشاورزی و منابع طبیعی، دانشگاه تهران، کرج، ایران. \*مسئول مکاتبات، یست الکترونیک: elham.bayat@alumni.ut.ac.ir

# چکیدہ

ویژگیهای زیستی به ویژه رفتار تخمریزی زنبورهای پارازیتویید یکی از مهم ترین عوامل تعیین کننده کارایی آنها در مدیریت جمعیت آفت میزبان می باشد. در این مطالعه الگوی تخمریزی وابسته به سن، نرخ پارازیتیسم، درصد تفریخ و نسبت جنسی زنبور پارازیتویید Trichogramma brassicae روی Trichogramma در شرایط آزمایشگاهی [۱±۲۵ در جه سلسیوس، رطوبت نسبی ٪ه±۷۰ و دوره نوری ۱٦: ۸ ساعت (رو شنایی: تاریکی)] برر سی شد. نتایج نشان داد زنبورهای مدی تریکوکارت هستند پارازیته میکنند، اما در سنین بالاتر (روزهای ۵ و ۲) به صورت مستقیم روی تریکوکارت حرکت میکنند و تخمهایی را که در دسترستر باشیند پارازیته میکنند. بیشترین پارازیتیسیم روزا نه زنبور کتر. T. brassicae روز نورو انه زنبور کنند. اما در سنین بالاتر (روزهای ۵ و ۲) به صورت مستقیم روی تریکوکارت حرکت میکنند و تخمهایی را که در دسترستر باشیند پارازیته میکنند. بیشترین پارازیتیسم روزا نه زنبور T. brassicae

# 

©2022 by Author(s), Published by Entomological Society of Iran

This Work is Licensed under Creative Commons Attribution-Non Commercial 4.0 International Public License

Received: 12 November 2021, Accepted: 05 June 2022 Subject Editor: Yaghoub Fathipour

۰۵۲۰ ± ۱۳/۰۳ و در اوایل عمر زنبور پارازیتویید مشاهده شد. با افزایش سن زنبور پارازیتویید، میزان پارازیتیسم روزانه کاهش یافت. درصد تفریخ تخمهای پارازیته شده تحت تأثیر سن زنبور پارازیتویید قرار گرفت و مقدار آن بین ۹۵/۰۲+ در صد (روز اول تخمگذاری) تا ۲/۱۳ ± ۲/۷۸ در صد (روز ششم تخمگذاری) متغیر بود. بیشترین مقدار نسبت جنسی در سه روز اول عمر زنبورهای ماده مشاهده شد و با افزایش سن زنبورهای ماده، نسبت ماده زایی به طور معنی داری کاهش یافت.در پرورش انبوه زنبور *brassicae روی Kuehniella* من زنبورهای ماده، نسبت ماده زایی به طور معنی داری کاهش انسکتاریوم نگهداری شوند زیرا نسبت جنسی به سمت نرزایی رفته و نرخ پارازیتوییدها نباید بیش از سروز دور سوم عمر زنبور پارازیتویید کاهش می یابد. نتایج این تحقیق، کارایی بالای زنبورهای پارازیتویید می داری پس از روز سوم بنابراین برای پرورش انبوه و استفاده در برنامههای کنترل بیولوژیک اشباعی پیشنهاد می شوند.

دريافت: ١٤٠٠/٠٨/٢١، يذير ش:١٤٠١/٠٣/١٥.

## Introduction

Egg parasitoids of the genus *Trichogramma* (Hymenoptera: Trichogrammatidae) have been intensively studied and used in applied biological control programs (Orr *et al.*, 2000; Parra, 2014) because of their efficiency, wide geographic distribution, easiness of laboratory rearing, and large numbers of hosts, more than 200 hosts belonging to 70 families and more than eight insect orders (Wu *et al.*, 2018). The release of *Trichogramma* for biological control of Lepidopterous pests has been considered for more than 150 years. In the 1960s, the Europeans and Americans revitalized research on *Trichogramma* and they began their massrearing and release in the 1970s (Babendreier *et al.*, 2003). Recently, inundative release of *Trichogramma* is doing in more than 50 countries in the world (Yan *et al.*, 2020).

*Trichogramma brassicae* Bezdenko is a main and widely distributed species of *Trichogramma* in Iran (Ebrahimi *et al.*, 1998; Shojai *et al.*, 1998; Poorjavad *et al.*, 2012). This species uses for biological control of many pest species; therefore, it is reared in the insectarium widely on different hosts such as *Ephestia kuehniella* (Zeller), *Sitotroga cerealella* (Olivier), *Plodia interpunctella* (Hubner), *Galeria mellonella* (L.), and *Corcyra cephalonica* (Stainton) (Smith, 1996; Ebrahimi *et al.*, 1999).

The different species of Trichogrammatid wasps have various oviposition behaviors to find their host and lay eggs in them. Their hosts are sessile and the parasitoid female examines the host at her leisure before depositing her egg (Ahmed, 2008). *Trichogramma brassicae* females almost do host feed following oviposition (Mills & Kuhlmann, 2004). They can increase their longevity and future production of eggs, or they can forgo host feeding and slowly starve, decreasing their longevity but increasing their immediate oviposition output of their current eggs (Rivero & West, 2005).

Several biological characteristics such as parasitism rate and sex ratio of parasitoids determine their ability to suppress a pest population (Kivan & Kilic, 2006). Parasitism rate is defined as ratio of the number parasitized eggs to the total number of available eggs (Mills & Kuhlmann, 2000). Sex ratio [Number of females/(number of males+number of females)]

in parasitoid cultures during mass rearing is one of the major problems affecting the success of biological control programs. Because wasps have haplo-diploid reproduction, therefore their females determine sex of the offspring through the regulation of sperm access to eggs from spermatheca where it is stored after copulation (Ode & Hardy, 2008). Female age of parasitoid is one of the main important factors known to influence sex ratio and parasitism rate of parasitoid wasps (Kivan & Kilic, 2006).

Considering in importance of biological characteristics of *T. brassicae* to estimating its efficiency in pest management program, we evaluated age-specific oviposition pattern of *T. brassicae* and age-specific parasitism rate, hatch rate and sex ratio of this parasitoid on *E. kuehniella* under laboratory condition. The results of this research can help us to determine the optimum ages of *T. brassicae* to mass rearing of this parasitoid.

## Materials and methods

#### Insect culture

*Ephestia kuehniella* eggs were prepared from a culture maintained at the Insectary and Quarantine Facility, University of Tehran. The culture was kept on 75% wheat flour, 23% bran and 2% yeast at  $25\pm1^{\circ}$ C,  $70\pm5\%$  RH, and a photoperiod 16: 8 h (L: D).

*Trichogramma brassicae* wasps were originally collected from Babolsar city, south of the Caspian Sea, Iran. For this study, the stock colony of *T. brassicae* came from cultures maintained by the Biological Control Department of IRIPP (Iranian Research Institute of Plant Protection). The colonies were reared on *E. kuehniella* for at least 10 generations in laboratory conditions at temperature of  $25\pm1^{\circ}$ C,  $70\pm5^{\circ}$  relative humidity and a 16 h light: 8 h dark photoperiod. Honey-water solution (20%) was provided for adult parasitoids.

## Experiments

To study the age-specific parasitism rate and oviposition pattern of *T. brassicae*, a white cardboard (5 cm width  $\times$ 5 cm length) were divided to dimensions 1 cm width  $\times$ 1 cm length and created a cardboard with 25 boxes (Fig. 1). A young egg of *E. kuehniella* (< 12 h old) was placed per box on cardboard therefore a cardboard was containing 25 *E. kuehniella* eggs (< 12 h old). Then it was placed into an individual glass Petri dish (8 cm diameter) and a mated female (< 24 h old) was released into each plastic container for 24 h. A streak of water and honey solution (20%) was placed inside of the Petri dish to provide food for adult parasitoid. The female parasitoid was transferred into a new Petri dish including cardboard with 25 host eggs (< 12 h old) daily, until the death of the female parasitoid. The exposed eggs on cardboard for each day were maintained separately under laboratory condition until all parasitoid adults were emerged. Then the number of parasitized eggs was counted for each day. Also according to parasitized eggs of *E. kuehniella* on cardboard, ovipostional pattern of *T.* 

*brassicae* were determined for each day. This experiment had 30 replications. These experiments were carried out at temperature of  $25\pm1^{\circ}$ C,  $70\pm5\%$  relative humidity and a 16 h light: 8 h dark photoperiod.

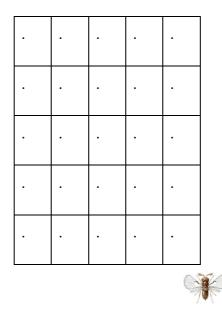


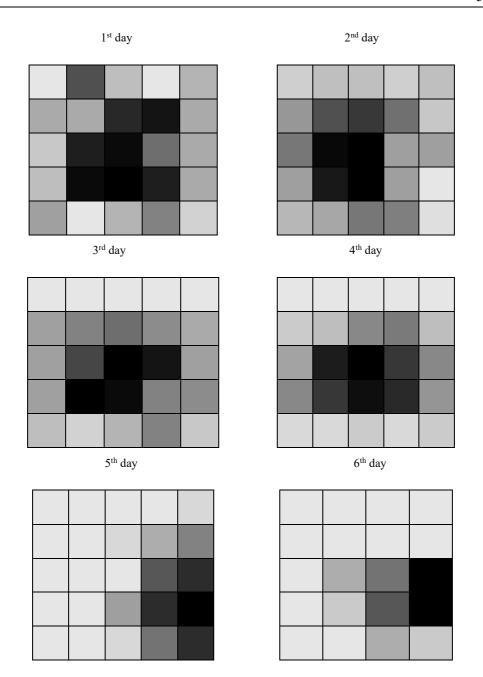
Fig. 1. White cardboard contains 25 numbers of Ephestia kuehniella eggs

## Statistical analysis

Oviposition pattern was drawn by Excel 2016 for each day. All statistical comparisons were carried out with SPSS software version 18, using One-Way ANOVA and Tukey's test with P value  $\leq 0.05$  (SPSS, 2009).

### **Results**

The results of relationship between parasitoid age and its oviposition pattern are presented in Fig. 2. *Trichogramma brassicae* prefer to parasitize eggs that were in center part of cardboard in a parasitoid's early days of life. In the 5th and 6th days of female life, parasitoid female selected eggs that were more available.



**Fig. 2**. Ovipostional pattern of *Trichogramma brassicae* on *Ephestia kuehniella* eggs (Highest value and lowest value, respectively)

Age-specific parasitism rate of *T. brassicae* on *E. kuehniella* eggs are shown in Fig. 3. The maximum daily parasitized eggs by *T. brassicae* was  $13.03\pm0.56$  at the beginning of its oviposition period. Then, it decreased significantly (F= 126.93; df= 5, 174; P < 0.001) with adult female age. The parasitism value of *T. brassicae* was  $10.67\pm0.44$ ,  $7.13\pm0.40$ ,  $4.77\pm0.40$ ,  $3.10\pm0.22$ , and  $1.73\pm0.22$ , respectively in 2nd. 3rd, 4th, 5th, and 6th days of parasitoid age. The regression analysis showed a significant relationship between daily

parasitism with the age of female parasitoid (Y = -2.3305x+14.896, R2 = 97.6%, where Y = daily parasitism rate and x = age of adult parasitoid) (Fig. 3).

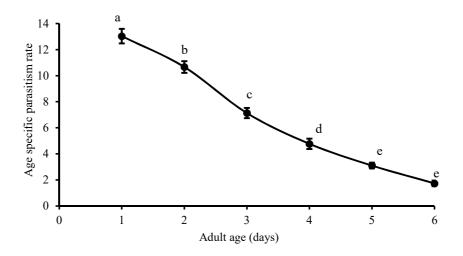


Fig. 3. Age-specific parasitism rate of Trichogramma brassicae on Ephestia kuehniella eggs

The hatch rate (%) of *T. brassicae* eggs on *E. kuehniella* ranged from  $95.07\pm0.82\%$  (1st day of oviposition period) to  $42.78\pm6.43\%$  (6th day of oviposition period) in different days of adult female age (Fig. 4). Significant differences were observed in this parameter among days (F= 35.53; df= 5, 174; P < 0.001). The hatch rate (%) of *T. brassicae* eggs was  $90.66\pm1.24\%$ ,  $86.72\pm1.80\%$ ,  $77.09\pm2.78\%$  and  $54.00\pm4.70\%$ , respectively in the 2nd, 3rd, 4th, and 5th days of female age.

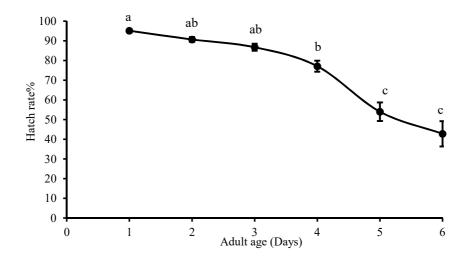


Fig. 4. Age-specific hatch rate of Trichogramma brassicae on Ephestia kuehniella eggs

Female adult age influenced sex ratio of *T. brassicae* progenies (Fig. 5). The highest values for sex ratio were estimated to be in the first 3 days of adult female life ( $62.76\pm0.90\%$ ,  $58.48\pm0.59\%$ , and  $53.91\pm1.28\%$ , respectively). The female-biased sex ratio decreased significantly with increasing adult female age (F= 116.28; df= 5, 174; P < 0.001). The sex ratio of *T. brassicae* was  $33.17\pm3.38\%$ ,  $15.55\pm3.91\%$  and  $1.67\pm0.99\%$ , respectively in the 4th, 5th, and 6th days of parasitoid age.

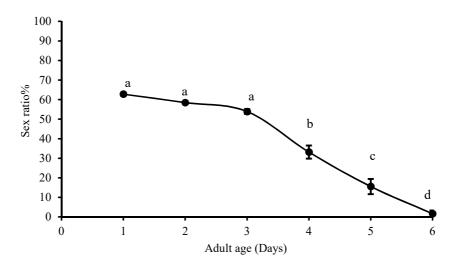


Fig. 5. Age-specific sex ratio of *Trichogramma brassicae* progenies on *Ephestia kuehniella* eggs

## Discussion

Information on oviposition patterns of *T. brassicae* on host eggs on plant and especially on cardboard is lacking. At short distance, egg mass odour and visual recognition of egg masses of host play an important role to select them by parasitoid (Pak *et al.*, 1990; Mansfield & Mills, 2002; Babendreier *et al.*, 2003; Colazza *et al.*, 2010). The results of this study showed that parasitoid movement was not truly random. The younger *T. brassicae* moved throughout the cardboard and often parasitized eggs that are in the central part, but female parasitoid of *T. brassicae* moved straight on cardboard and parasitized closer eggs in the end days of life. It seems that the female parasitoids are highly energetic and efficient during early life only, then energy lossed and efficiency decreased in aged wasps (Nikbeen *et al.*, 2014; Tazerouni *et al.*, 2016).

In this research, *T. brassicae* daily parasitism, hatch rate, and sex ratio with regard to the age of female parents were determined. Age-specific parasitism rate of *T. brassicae* was higher during the first day of oviposition, and it declined as female age increased. This result is similar to those reported by Steidle *et al.* (2001) for *T. brassicae* and *T. carverae* Oatman et Pinto on *Ephestia cautella* (Walker) and *E. kuehniella* Zeller, by Garcia *et al.* (2001) for *T. cordubesis* Vargas et Cabello on *E. kuehniella* by Perera *et al.* (2015) for *T. bactrae* 

Nagaraja on *Cnaphalocrocis medinalis* (Guenée) and by Mawela *et al.* (2021) for *T. lutea* Girault on *Helicovera armigera* (Hubner). Different trends were reported for *T. pretiosum* (Riley) on *Anticarsia gemmatalis* (Hübner). The number of parasitized eggs was unrelated to the age of *T. pretiosum* females (Queiroz *et al.*, 2020).

The maximum hatch rate of *T. brassicae* was observed in first to third days of an adult female age and the highest its value (95.07%) was obtained in the first day of parasitoid lifetime. After third days of *T. brassicae* lifetime, the hatch rate value reduced with increasing female age and the lowest hatch rate was 42.78% in the 6<sup>th</sup> day of female age of *T. brassicae*. Jafari *et al.* (2015) obtained hatch rate of *T. brassicae* as 99.7% on *Sitotroga cerealella* Olivier and the reported value by them was more than obtained value for this parameter in this study. But, the hatching rate of *T. brassicae* on *Pieris rapae* L. was observed 76% (Pourarian *et al.*, 2017). The comparisons of these researches show that host egg quality varies in different species and this can be effect on biological characteristics of *T. brassicae*. According to this, younger eggs of *S. cerealella* and *E. kuehniella* can be better host than *P. rapae*.

Parasitoid sex ratio is a key element to do successful biological control programs. Female-biased sex ratio is largely beneficial for biological control programs because adult females are responsible for attacking (include host feeding or oviposition) individual pest insects (Berndt & Wratten, 2005; Chow & Heinz, 2005). In this study the sex ratio of the offspring changed from female-biased during the first three days to male-biased between days 4 and 6. Sex allocation of *T. lutea* depended on maternal age too (Mawela *et al.*, 2021). Sex ratio of this parasitoid was female-biased from first to three days, then altered to male-biased from 4 to 8 days and thereafter 100% males from days 9-16 (Mawela *et al.*, 2021). Sperm depletion can increase significantly male-biased in aged female parasitoids. In other research, the sex ratio of *T. pretiosum* was similar for 5-day-old females and its value was greater than 90% (Queiroz *et al.*, 2020). A sex ratio above 50% is considered adequate in biological programs (van Lenteren & Bueno, 2003).

For efficient mass rearing of *T. brassiace* on *E. kuehniella*, parasitoids should not be kept more than three days in cultures because the progeny becomes male-biased and parasitism rate decreased significantly after  $3^{rd}$  day. Results from this study show good potential of *T. brassicae* and it should be suggested for mass rearing and to be used in augmentative biological control program.

## Acknowledgements

The authors are grateful to the Department of Plant Protection, Tehran University, for financial support and providing required facilities to carry out this project.

## References

- Ahmed, S. A. (2008) Oviposition behavior and progeny production of *Trichogramma evanescens* (Hymenoptera: Trichogrammatidae) in patches of single and clustered host eggs. *Egyptian Academic Journal of Biological Sciences* 1(2), 197-204.
- Babendreier, D., Kuske, S. & Bigler, F. (2003) Non-target host acceptance and parasitism by *Trichogramma brassicae* Bezdenko (Hymenoptera: Trichogrammatidae) in the laboratory. *Biological Control* 26, 128–138.
- Babendreier, D., Rostas, M., Höfte, M., Kuske, S. & Bigler, F. (2003) Effects of mass releases of *Trichogramma brassicae* on predatory insects in maize. *Entomologia Experimentalis et Applicata* 108, 115-124.
- Berndt, L. A. & Wratten, S. D. (2005) Effects of alyssum flowers on the longevity, fecundity, and sex ratio of the leafroller parasitoid *Dolichogenidea tasmanica*. *Biological Control* 32, 65–9.
- Chow, A. & Heinz, K. M. (2005) Using hosts of mixed sizes to reduce male-biased sex ratio in the parasitoid wasp, *Diglyphus isaea*. *Entomologia Experimentalis et Applicata* 117, 193–9.
- Colazza, S., Peri, E., Salerno, G., & Conti, E. (2010) Host searching by egg parasitoids: exploitation of host chemical cues. In: Cônsoli, F. L., Parra, J. R. P. & Zucchi, R. A. (Eds.) Egg parasitoids in agroecosystems with emphasis on Trichogramma (pp. 97– 147). Dordrecht, NL: Springer.
- Ebrahimi, E., Pintureau, B. & Shojai, M. (1998) Morphological and enzymatic study of the genus *Trichogramma* in Iran (Hym. Trichogrammatidae). *Applied Entomology and Phytopathology* 66, 122-141.
- Ebrahimi, E., Pintureau, B., & Shojai, M. (1999). Morphological and enzymatic study of the genus *Trichogramma* Westwood in Iran. PhD thesis. Tarbiat Modares University. Tehran, Iran. 148 pp.
- Garcia, P. V., Wajnberg, E., Oliveira, M. L. M., Tavares, J. (2001) Is the parasitization capacity of *Trichogramma cordubensis* influenced by the age of females? *Entomologia Experimentalis et Applicata* 98, 219-224.
- Jafari, M., Saber, M., Gharekhani, G. H. & Bagheri, M. (2015) Sublethal effects of methoxyfenozide and emamectin benzoate on *Trichogramma brassicae* Bezdenko (Hymenoptera: Trichogrammatidae). *Agricultural Pest Management* 2(1), 12-20.
- Kivan, M. & Kilic, N. (2006) Age-specific fecundity and life table of *Trissolcus semistriatus*, an egg parasitoid of the sunn pest *Eurygaster integriceps*. *Entomological Science* 9, 39–46.
- Mansfield, S., & Mills, N. J. (2002) Host egg characteristics, physiological host range, and parasitism following inundative releases of *Trichogramma platneri* (Hymenoptera: Trichogrammatidae) in walnut orchards. *Environmental Entomology* 31, 723–731.

- Mawela, K. V., Kfir, R. & Kruger, K. (2021) Age-related reproductive biology of *Trichogrammatoidea lutea* on eggs of the African bollworm *Helicoverpa armigera*. *Bulletin of Insectology* 74 (1), 123-128.
- Mills, N. J & Kuhlmann, U. (2000) The relationship between egg load and fecundity among Trichogramma parasitoids. *Ecological Entomology* 25, 315-324.
- Mills, N. J. & Kuhlmann, U. (2004) Oviposition behavior of *Trichogramma platneri* Nagarkatti and *Trichogramma pretiosum* Riley (Hymenoptera: Trichogrammatidae) in patches of single and clustered host eggs. *Biological Control* 30, 42–51.
- Nikbin, R., Sahragard, A. & Hosseini, M. (2014) Age-specific functional response of *Trichogramma brassicae* (Hymenoptera: Trichogrammatidae) parasitizing different egg densities of *Ephestia kuehniella* (Lepidoptera: Pyralidae). *Journal of Agricultural Science and Technology* 16, 1205–1216.
- Ode, P. & Hardy, I. C. W. (2008) Parasitoid sex ratios and biological control. In: *Behavioral Ecology of Insect Parasitoids: From Theoretical Approaches to Field Applications*. Blackwell Publishing Ltd. pp: 253-291.
- Orr, D. B., Garcia-Salazar, C. & Landis, D. A. (2000) *Trichogramma* non target impacts: A method for biological control risk assessment. In: Follett, P. A. & Duan, J. J. (Eds.) *Nontarget Effects of Biological Control.* (pp.111-125). Kluwer Academic Publishers, Dordrecht, The Netherlands.
- Pak, G. A., Berkhout, H. & Klapwijk, J. (1990) Does *Trichogramma* look for hosts? In: *Trichogramma* and other egg parasitoids. *Colloques de l'INRA* 56, 77-80.
- Parra, J. R. P. (2014). Biological control in Brazil: an overview. *Scientia Agricola* 715, 420-429.
- Perera, M. C. D., Hemachandra, K. S. & Sirisena, U. G. A. I. (2015) *Trichogrammatoidea* bactrae (Hymenoptera: Trichogrammatidae): a potential biocontrol agent of rice leaf folder. *Tropical Agricultural Research* 26, 537-546.
- Poorjavad, N., Godansaz, S. H., Machtelinckx, T., Tirry, R. S. & van Leeuwen, T. (2012) Iranian *Trichogramma*: ITS2 DNA characterization and natural *Wolbachia* infection. *BioControl* 57, 361-374.
- Pourarian, S., Shirazi, J. & Rasipour, A. (2017) An investigation on the biology and efficiency of *Trichogramma* spp. on the egg of *Pieris rapae* under laboratory conditions. *Biocontrol in Plant Protection* 4(2), 39-53.
- Queiroz, A. P. D., Costa, C. O., Favetti, B. M., Silva, G. V. & Bueno, A. F. (2020) Effects of parasitoid and host age on the parasitism of *Trichogramma pretiosum* on eggs of *Anticarsia gemmatalis. Revista Brasileira de Entomologia* 64 (2), 1-5.
- Rivero, A. & West, S. A. (2005) The costs and benefits of host feeding in parasitoids. *Animal Behaviour* 69, 1293-1301.

- Shojai, M., Tirgari, S. & Nasrollahi, A. (1988) Primary report on the occurrence of *Trichogramma*. In: *Trichogramma* and other egg parasites. *Les Colloques de l'INRA* 43, 121.
- Smith, S. M. (1996) Biological control with *Trichogramma* advances, success, and potential of their use. *Annual Review of Entomology* 41 (1), 375-406.
- SPSS. (2009) SPSS base 18.0 users guide. Chicago, IL: SPSS.
- Steidle, J. L. M., Rees, D. & Wright, E. J. (2001) Assessment of australian *Trichogramma* species (Hymenoptera: Trichogrammatidae) as control of stored products moths. *Journal of Stored Products Research* 37, 263-275.
- Tazerouni Z., Talebi A. A., Fathipour Y. & Soufbaf, M. (2016) Age-specific functional response of *Aphidius matricariae* and *Praon volucre* (Hymenoptera: Braconidae) on *Myzus persicae* (Hemiptera: Aphididae). *Neotropical Entomology* 45, 642-651.
- van Lenteren, J. C. & Bueno, V. H. P. (2003) Augmentative biological control of arthropods in Latin America. *BioControl* 48, 123-139.
- Wu, L. H., Hill, M. P., Thomson, L. J. & Hoffmann, A. A. (2018) Assessing the current and future biological control potential of *Trichogramma ostriniae* on its hosts *Ostrinia furnacalis* and *Ostrinia nubilalis*. *Pest Management Science* 74, 1513–1523.
- Yan, Zh., Yue, J. & Yang, Ch. (2020) Potential use of *Trichogramma pintoi* as a biocontrol agent against *Heortia vitessoides* (Lepidoptera: Pyralidae). *Journal of Economic Entomology* 113(2), 654–659.